TWIST

6-7-11

TWIST 6 Engine 4,8 Hp, Gasoline
TWIST 7 Engine 6 Hp, Gasoline
TWIST II Engine 8,6 Hp, Gasoline



Twist Series, 50 years of experience at your service.

Twist is the two-wheeled tractor created by Goldoni to revolutionize the quality of your work, even during your leisure time!

Twist is the result of 50 years of experience. Its qualities are the ones that have made Goldoni's professional machines famous: simplicity, manoeuvrability, safety and exceptional sturdiness.

Its potential is infinite. Just turn the handlebars through 180° and you can use all the front-mounted implements, such as: the lawn mower, mower, snow plough, scraper, etc.

KEY The speeds are given in kph				
forward speeds				
reverse speeds				
speed gear number				



		Series TWIST		
		TWIST 6	TWIST 7	TWIST II
Engine				
Туре		Honda GX160 Gasoline	Honda GX200 Gasoline	Honda GX270 Gasoline
Power rating	kW/hp	3,6 (4,8)	4,1/5,6	6,3 (8,6)
N° cylinders / nominal rate		I to 3600 rpm/min	I a 3600 tr/mn	I to 3600 rpm/min
Swept volume	cc.	163	196	242
Start		Pull start	Pull start	Pull start
tank capacity	Lt.	3,6	3,6	6
Transmission				
N° speeds		2 FWD + 2 RM	3 FWD + 3 REV with reverse shuttle	2 FWD + 2 RM
Main clutch		Dry cone clutch with manual control	Dry cone clutch with manual control	Dry cone clutch with manual control
differential lock		non	Operated with lever	non
Wheels clutch release		Operated with lever	non	Operated with lever
Speed	Kph	FWD: 1,52; 3,06 - REV: 1,67; 3,35	FWD: 1,4; 2,8; 5,0 - REV: 2,0; 4,0; 7,2	FWD: 1,52; 3,06 - REV: 1,67; 3,35
3 rd speed block when REV gear is engaged			yes	
PTO				
Туре		With I speed independent from the tractor's ground speed	With I speed independent from the tractor's ground speed	With I speed independent from the tractor's ground speed
Driver's Area				
Handlebars		Assembled on elastic shock- absorbers, height adjustable in 9 positions. Single steering column in 5 positions adjustable and rotatable at 180°	Assembled on elastic shock- absorbers, height adjustable in 9 positions. Single steering column in 5 positions adjustable and rotatable at 180°	Assembled on elastic shock- absorbers, height adjustable in 9 positions. Single steering column in 5 positions adjustable and rotatable at 180°
GEAR STOP safety device		yes	yes	yes
Coupling system for attachments		fast	fast	fast
Weights and Dimensions				
Max length	mm	1717	1717	1797
Min and max width	mm	432-522 (wheels 4.0x8'')	432-522 (wheels 4.0×8'')	432-522 (wheels 4.0x8")
Weight with std wheels and cultivator included	Kg	90	90	110
Tyres				
Tyres available		4.00×8"	4.00×8"	4.00×8"
Hubs with adjustable cylindric wheel holde	r	yes	yes	yes







TWIST

5 - 8 - 10

TWIST 5 Engine 5,5 Hp, Gasoline
TWIST 8 Engine 6 Hp, Gasoline
TWIST 10 Engine 8,5 Hp, Gasoline



Twist Series, 50 years of experience at your service.

Twist is the two-wheeled tractor created by Goldoni to revolutionize the quality of your work, even during your leisure time!

Twist is the result of 50 years of experience. Its qualities are the ones that have made Goldoni's professional machines famous: simplicity, manoeuvrability, safety and exceptional sturdiness.

Its potential is infinite. Just turn the handlebars through 180° and you can use all the front-mounted implements, such as: the lawn mower, mower, snow plough, scraper, etc.

KEY The speeds are given in kph				
	forward speeds			
0	reverse speeds			
speed gear number				



		Series TWIST		
		TWIST 5	TWIST 8	TWIST 10
Engine				
Туре		Kohler CH265 Gasoline	Kohler CH270 Gasoline	Kohler CH395 Gasoline
Power rating	KW/hp	4,1 (5,5)	4,5 (6)	6,4 (8,5)
N° cylinders / nominal rate		I to 3600 rpm/min	I to 3600 rpm/min	I to 3600 rpm/min
Swept volume	сс	196	208	277
Start		Pull start	Pull start	Pull start
Tank capacity	Lt.	3,6	4	7
Transmission				
N° speeds		2 FWD + 2 RM	2 FWD + 2 RM	2 FWD + 2 RM
Main clutch		Dry cone clutch with manual control	Dry cone clutch with manual control	Dry cone clutch with manual control
Differential lock		non	non	non
Wheels clutch release		Operated with lever	Operated with lever	Operated with lever
Speed	Kph	FWD: 1,52; 3,06 - REV: 1,67; 3,35	FWD: 1,4; 2,8; 5,0 - REV: 2,0; 4,0	FWD: 1,52; 3,06 - REV: 1,67; 3,35
Dispositif de sécurité qui interdit l'enclenc de la 3ème marche arrière	hement		yes	
Prise de force				
Туре		With I speed independent from the tractor's ground speed	With I speed independent from the tractor's ground speed	With I speed independent from the tractor's ground speed
Driver's Area				
Handlebars		Assembled on elastic shock- absorbers, height adjustable in 9 positions. Single steering column in 5 positions adjustable and rotatable at 180°	Assembled on elastic shock- absorbers, height adjustable in 9 positions. Single steering column in 5 positions adjustable and rotatable at 180°	Assembled on elastic shock- absorbers, height adjustable in 9 positions. Single steering column in 5 positions adjustable and rotatable at 180°
GEAR STOP safety device		yes	yes	yes
Coupling system for attachments		rapide	rapide	rapide
Weights and Dimensions				
Max length	mm	1622	1617	1667
Min and max width	mm	432-522 (wheels 4.0×8'')	432-522 (wheels 4.0x8'')	432-522 (wheels 4.0x8")
Weight with std wheels and cultivator included	Kg	90	92	110
Tyres				
Tyres available		4.00×8''	4.00×8''	4.00×8"
Moyeux avec porte-roue cylindrique réglable		yes	yes	yes







TWIST

85 - 9DS 105

TWIST 8S Engine 6 Hp, Gasoline
TWIST 9DS Engine 7,5 Hp, Diesel

TWIST IOS Engine 8,5 Hp, Gasoline



Twist Series, 50 years of experience at your service.

Twist is the two-wheeled tractor created by Goldoni to revolutionize the quality of your work, even during your leisure time!

Twist is the result of 50 years of experience. Its qualities are the ones that have made Goldoni's professional machines famous: simplicity, manoeuvrability, safety and exceptional sturdiness.

Its potential is infinite. Just turn the handlebars through 180° and you can use all the front-mounted implements, such as: the lawn mower, mower, snow plough, scraper, etc.

KEY The speeds are given in kph				
forward speeds				
reverse speeds				
speed gear number				



			Series TWIST	
		TWIST 8S	TWIST 9DS	TWIST 10S
Engine				
Туре		Kohler CH270 Gasoline	Lombardini 15LD350 Diesel	Kohler CH395 Gasoline
Power rating	kW/hp	4,5 (6)	5,5(7,5)	6,4 (8,5)
N° cylinders / nominal rate		I to 3600 rpm/min	I to 3600 rpm/min	I to 3600 rpm/min
Swept volume	cc-	208	349	277
Start		Pull start	Pull start / Electrical Starting Optional	Pull start
Tank capacity	Lt.	4	4,3	7
Transmission				
N° speeds		3 FWD + 3 REV with reverse shuttle	3 FWD + 3 REV with reverse shuttle	2 FWD + 2 REV with reverse shuttle
Main clutch		Dry cone clutch with manual control	Dry cone clutch with manual control	Dry cone clutch with manual control
Differential lock		Operated with lever	Operated with lever	non
Wheels clutch release		Operated with lever	Operated with lever	Operated with lever
Speed with wheels 5.00x10	Kph	FWD: 1,8; 3,7; 6,6 REV: 2,0; 4,0; 7,2	FWD: 1,7; 3,3; 5,9 REV: 1,8; 3,6; 6,5	FWD: 1,52; 3,06 REV: 1,67; 3,35
3rd speed block when REV gear is engaged		yes	yes	no
PTO				
Туре		With I speed independent from the tractor's ground speed	With I speed independent from the tractor's ground speed	With I speed independent from the tractor's ground speed
Driver's Area		,		
Handlebars		Assembled on elastic shock- absorbers, height adjustable in 9 positions. Single steering column in 5 positions adjustable and rotatable at 180°	Assembled on elastic shock- absorbers, height adjustable in 9 positions. Single steering column in 5 positions adjustable and rotatable at 180°	Assembled on elastic shock- absorbers, height adjustable in positions. Single steering colum in 5 positions adjustable and rotatable at 180°
GEAR STOP safety device		oui	yes	oui
Coupling system for attachments		rapide	fast	rapide
Weights and Dimensions				
Max length	mm	1797	1797	1667
Min and max width	mm	486-668 (Roues 5.0×10")	460-642 (wheels 4.0×10")	432-522 (Roues 4.0×8")
Weight with std wheels and cultivator included	Kg	92	110	110
Tyres				
Tyres available		5.00×8''	4.00×8''	4.00x8"
Moyeux avec porte-roue cylindrique réglable		no	no	yes





TWIST S



TWIST 75° Engine 5,6 Hp, Gasoline



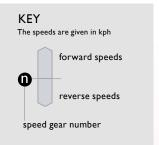
Twist Series, 50 years of experience at your service.

Twist is the two-wheeled tractor created by Goldoni to revolutionize the quality of your work, even during your leisure time!

Twist is the result of 50 years of experience.

Its qualities are the ones that have made Goldoni's professional machines famous: simplicity, manoeuvrability, safety and exceptional sturdiness.


Its potential is infinite. Just turn the handlebars through 180° and you can use all the front-mounted implements, such as: the lawn mower, mower, snow plough, scraper, etc.





		Series TWIST	
		TWIST 7S:	
Engine			
Туре		Honda GX200 Gasoline	
Power rating	kW/hp	4,1/5,6	
N° cylinders / nominal rate		I a 3600 tr/mn	
Swept volume	cc-	196	
Start		Pull start	
tank capacity	Lt.	3,6	
Transmission			
N° speeds		3 FWD + 3 REV with reverse shuttle	
Main clutch		Dry cone clutch with manual control	
blocage differentiel		Operated with lever	
wheels clutch release		non	
Speed with wheels 5.00x10 Kph		FWD: 1,4; 2,8; 5,0 - REV: 2,0; 4,0; 7,2	
$3^{\mbox{\scriptsize rd}}$ speed block when REV gear is engaged		yes	
PTO			
Туре		With I speed independent from the tractor's ground speed	
Driver's Area			
Handlebars		Assembled on elastic shock-absorbers, height adjustable in 9 positions. Single steering column in positions adjustable and rotatable at 180°	
GEAR STOP safety device		yes	
Coupling system for attachments		fast	
Weights and Dimensions			
Max length	mm	1717	
Min and max width	mm	520-786 (wheels 5.0×10") - splined disc	
Weight with std wheels and cultivator included	Kg	110	
	Kg	110	
included	Kg	5.0×10°°	





The height of the handlebars can be set in as many as 9 positions. This means that the two-wheeled tractor can be used by all the family for any type of work. Moreover, since the handlebars can be regulated in 5 different positions at the sides, the operator is prevented from walking over the ground he has already worked. Turning the handlebars 180° is a simple process and enables the machine to be fitted with front-mounted implements, such as: lawn mower, cultivator, snow plough, scraper, etc...





TWIST S

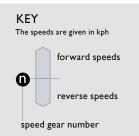
115 - 125

TWIST IIS Engine 8,6 Hp, Gasoline
TWIST I2S Engine II Hp, Gasoline



Série Twist, 50 ans d'expérience à votre service.


Twist est le motoculteur issu de 50 ans d'expérience de Goldoni afin de révolutionner l'utilisation professionnelle et l'utilisation de loisirs. Ses qualités sont celles qui ont rendu célèbres les produits professionnels de la marque Goldoni : simplicité, maniabilité, polyvalence, sûreté et une grande fiabilité . Les possibilités sont infinies. En pivotant les Handlebars de 180° l'utilisateur peut en effet utiliser tous les équipements frontaux comme: tondeuses, faucheuses, lames etc...





		Series TWIST		
		TWIST IIS	TWIST 12S	
Engine				
Туре		Honda GX270 Gasoline	Honda GX340 Gasoline	
Power rating	KW/hp	6,3 (8,6)	8 (11)	
N° cylinders / nominal rate		I to 3600 rpm/min	I to 3600 rpm/min	
Swept volume	сс	242	337	
Start		Pull start	Pull start	
Tank capacity	Lt.	6	6,5	
Transmission				
N° speeds		3 FWD + 3 REV avec inverseur	3 FWD + 3 REV avec inverseur	
Main clutch		Dry cone clutch with manual control	Dry cone clutch with manual control	
Differential lock		Operated with lever	Operated with lever	
Wheels clutch release		no	no	
Vitesse	Kph	FWD: 1,7; 3,3; 5,9 - REV: 1,8; 3,6; 6,5	FVVD: 1,7; 3,3; 5,9 - REV: 1,8; 3,6; 6,5	
Dispositif de sécurité qui interdit l'enclenchement de la 3ème marche arrière		yes	yes	
Prise de force				
Туре		With I speed independent from the tractor's ground speed	With I speed independent from the tractor's ground speed	
Driver's Area				
Handlebars		Assembled on elastic shock-absorbers, height adjustable in 9 positions. Single steering column in 5 positions adjustable and rotatable at 180°	Assembled on elastic shock-absorbers, height adjustable in 9 positions. Single steering column in 5 positions adjustable and rotatable at 180°	
GEAR STOP safety device		yes	yes	
Coupling system for attachments		rapide	rapide	
Weights and Dimensions				
Max length	mm	1797	1797	
Min and max width	mm	460-642 (wheels 4.0×10")	460-642 (wheels 4.0×10")	
Weight with std wheels and cultivator included	Kg	110	116	
Tyres				
Tyres available		4.00×10"	5.0×10"	





The height of the handlebars can be set in as many as 9 positions. This means that the two-wheeled tractor can be used by all the family for any type of work. Moreover, since the handlebars can be regulated in 5 different positions at the sides, the operator is prevented from walking over the ground he has already worked. Turning the handlebars 180° is a simple process and enables the machine to be fitted with front-mounted implements, such as: lawn mower, cultivator, snow plough, scraper, etc...



Device that prevents the reverse gear from being engaged when the PTO is used for cultivating work.

The quick coupling allows the operator to quickly and easily change the implements.

The external width of the wheels and the track width are adjustable. The adjustments adapt the machine to specialized crops.



Accurate protection of the moving mechanical parts and hot parts.









